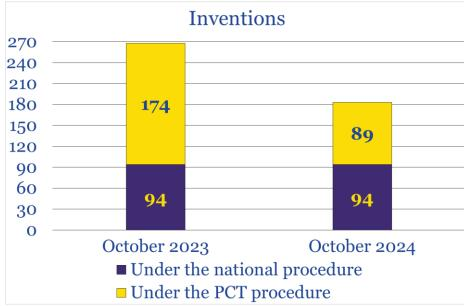
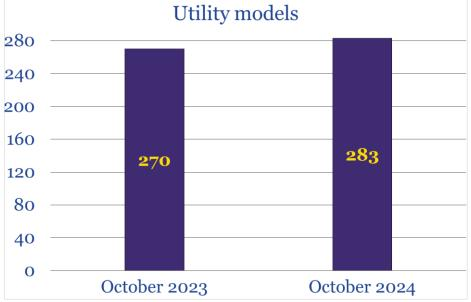
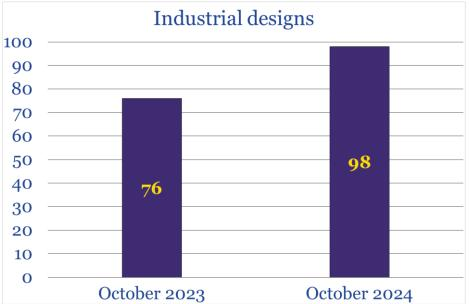
October 2024	Performance	Indicators
--------------	-------------	-------------------

Industrial property object	October 2023	October 2024	October 2024 to October 2023
	Applications	s filed	
Applications filed total	3,326	2,942	88.5%
Inventions	268	183	68.3%
Under the national procedure	94	94	100.0%
by residents	78	91	116.7%
by non-residents	16	3	18.8%
Under the PCT procedure	174	89	51.2%
Utility models	270	283	104.8%
Under the national procedure	270	283	104.8%
by residents	266	281	105.6%
by non-residents		2	50.0%
Under the PCT procedure	4	2	50.070
Industrial designs	=6	_ 98	_ 129.0%
Trademarks	76		87.7%
	2,712	2,378	
Under the national procedure	2,295	1,958	85.3%
Under the Madrid system	417	420	100.7%
Dec	cisions made by	examination	
Inventions	109	129	118.4%
on registration	108	128	118.5%
on rejection	1	1	100.0%
Utility models	299	270	90.3%
on registration	298	267	89.6%
on rejection	1	3	300.0%
Industrial designs	122	56	46.0%
Trademarks	1,603	1,522	95.0%
on registration	1,583	1,517	95.8%
on rejection	20	5	25.0%
	Completed pro		-0.070
Inventions	completed prov	countys	
formal examination	295	214	72.5%
substantive examination	187	208	111.2%
Utility models	312	301	96.5%
Industrial designs	116	56	48.3%
Trademarks		0.2	TUJ
Under the national procedure	1,663	1,650	99.2%
Under the international procedure	605	643	106.3%
enter the international procedure			100.370
	Register		
Registered total Inventions	1,492	1,740	116.6%
	59	149	252.5%
Under the national procedure	31	102	329.0%
Under the international procedure	28	47	167.9%
Utility models	237	2 77	116.9%
Industrial designs	102	53	52.0%
Trademarks	1,094	1,261	115.3%
International registrations	596	624	104.7%

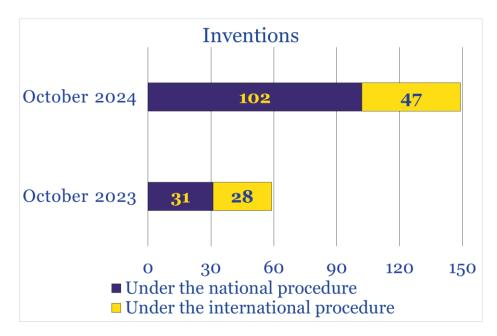


Trademarks 2,800 **417** 2,400 420 2,000 1,600 1,200 2,295 1,958 800 400 0 October 2023 October 2024 ■ Under the national procedure □ Under the Madrid system





IP Filings in October 2024



IP Registration in October 2024

