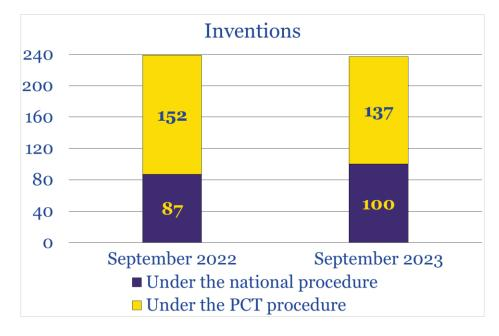
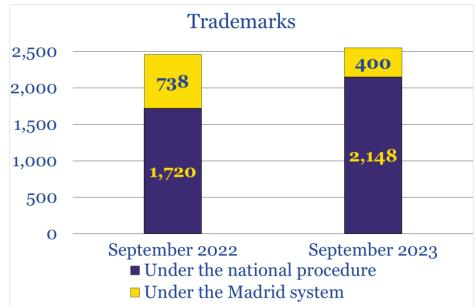
Industrial property object	September 2022	September 2023	September 2023 to September 2022
Applications filed			
Applications filed total	3,021	3,096	102.5%
Inventions	239	<b>23</b> 7	<b>99.2</b> %
Under the national procedure	87	100	114.9%
by residents	67	89	132.8%
by non-residents	20	11	55.0%
Under the PCT procedure	152	137	90.1%
Utility models	246	231	93.9%
Under the national procedure	246	230	93.5%
by residents	232	226	97.4%
by non-residents	14	4	28.6% (3.5 times less)
Under the PCT procedure	_	1	_
Industrial designs	78	80	102.6%
Trademarks	2,458	2,548	103.7%
Under the national procedure	1,720	2,148	124.9%
Under the Madrid system	738	400	54.2%
~	Decisions n	nade	
Inventions	174	76	43.7%
Utility models	177	260	146.9%
Industrial designs	55	122	221.8% (2.2 times more)
Trademarks	1,536	1,301	84.7%
	Completed pro		• /
Inventions			
formal examination	218	160	73.4%
substantive examination	182	170	93.4%
Utility models	178	293	164.6%
Industrial designs	79	123	155.7%
Trademarks		0	
Under the national procedure	1,546	1,368	88.5%
Under the international procedure	734	470	64.0%
	Register		
Registered total	1,700	1,454	85.5%
Inventions	206	71	34.5%(2.9 times less)
Under the national procedure	73	22	30.1%(3.3 times less)
Under the international procedure	133	49	36.8%(2.7 times less)
Utility models	<b>202</b>	<b>217</b>	<b>107.4%</b>
Industrial designs	42	53	126.2%
Trademarks	1,250		89.0%
International registrations	700	460	65.7%
mer national registrations	/00	400	0.//0

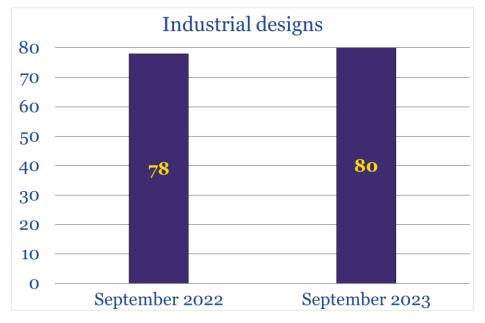
## September 2023 Performance Indicators



## **IP Filings in September 2023**







## IP Registration in September 2023

