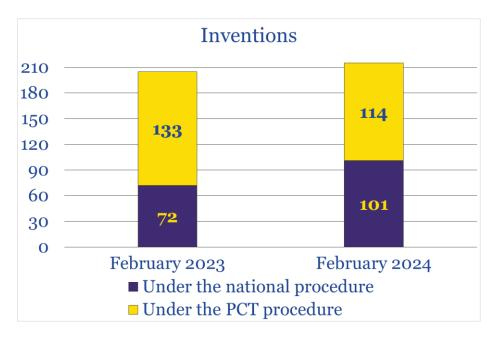
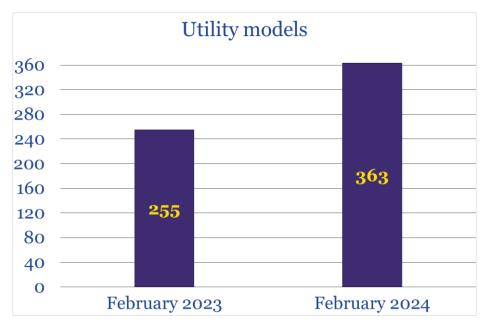
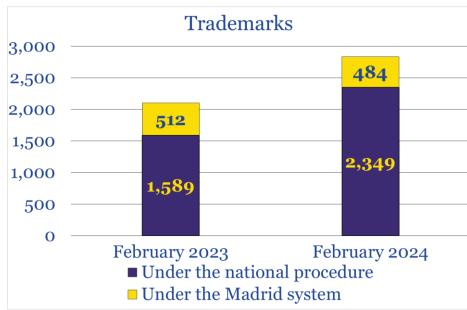
February 2024 Performance Indicators

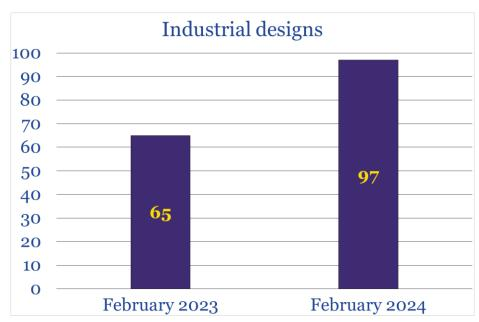
Industrial property object	February 2023	February 2024	February 2024 to February 2023
	Applications	s filed	
Applications filed total	2,626	3,508	133.6%
Inventions	205	215	104.9%
Under the national procedure	72	101	140.3%
by residents	52	84	161.5%
by non-residents	20	17	85.0%
Under the PCT procedure	133	114	85.7%
Utility models	255	363	142.4%
Under the national procedure	255	362	142.0%
by residents	254	360	141.7%
by non-residents	1	2	-
Under the PCT procedure	1	1	
	6=		140.0%
Industrial designs	65	97	149.2%
Trademarks	2,101	2,833	134.8%
Under the national procedure	1,589	2,349	147.8%
Under the Madrid system	512	484	94.5%
	risions made by	examination	
Inventions	71	121	170.4%
on registration	71	115	162.0%
on rejection	_	6	_
U tility models	204	260	127.5 %
on registration	204	259	127.0%
on rejection		1	,
Industrial designs	55	64	116.4%
Trademarks	1,675	1,378	82.3%
on registration	1,642	1,370	83.4%
on rejection	33	8	24.2%
·	Completed pro	ceedings	
Inventions			
formal examination	195	318	163.1%
substantive examination	72	229	318.1% (3.2 times more)
Utility models	207	279	134.8%
Industrial designs	55	64	116.4%
Trademarks	00		
Under the national procedure	1,899	1,466	77.2%
Under the international procedure	568	536	94.4%
Chaci the international procedure	Register		94.470
Dogiotomod total			100 =0/
Registered total Inventions	1,133 194	1,5 <mark>81</mark> 96	139.5% 49.5%
Under the national procedure	29	32	110.3%
Under the international procedure	165	64	38.8%
Utility models			211.5% (2.1 times more)
	104	220 25	
Industrial designs	25	87	348.0% (3.5 times more)
Trademarks	810	1,178	145.4%
Geographical indications International registrations	- 56 7	- 508	- 89.6%
international registrations	90/	200	09.0/0

IP Filings in February 2024









IP Registration in February 2024

